
FR10 Tuffrail[®] Hot-dip Galvanized Industrial Handrail Specifications

Single Toprail

For level and rake applications



Key features

- › Modular flexibility
- > No-weld assembly > Flat pack delivery
- > Reduced corrosion
- > Colour options
- Available ex-stock
 BIM & CAD Support

Applications suited to

- > Service platforms and mezzanines
- > Warehouses and loading bays
- Airports and shopping centres
- > Retaining walls and culverts
- Roof service areas and fall edges
 Pedestrian pathways and footbridges
- > Carparks and community centres Refer to applicable Aust Standards and

Building Codes

Specification Summary

Supply and install the proprietary TR10 handrail system to substrate according to Moddex specifications, or by a Moddex accredited installer.

Technical Data

Material

Stanchions, rails & balustrades	Steel/grade C250 & 350
Clamp fittings	Malleable Cast iron
Clamp locking screws	Stainless Steel (304)

Protective coating

Stanchions, rails and balustrades	G390 Hot-dip Galvanized (min 390g/m²)
Clamp fittings	Hot dip Galvanized with patented protective coating on threads
Optional	Powder coating and paint specs*

*The standard process for Powder Coated and Painted handrail products is as follows: black steel is used for fabrication. The steel is sand blasted and a zinc primer coating is applied. The powder coat / paint coat is then applied over the zinc primer creating a dual shield coating with a decorative finish.

Dimensions

Variable depending on building/application/ Stanchions

Diameter	48.3mm OD 41.9mm ID
Nominal Thickness	3.2mm - 4.0mm (loading dependent)
Rails	
Diameter	48.3mm OD 41.9mm ID
Nominal Thickness	3.2mm
Clamp fittings	
Thickness	5.0mm (approx)

M12 x 1.75 x 11mm -Locking screws DEXX [®] Drive

Weight

Variable depending on building/application/ code

Stanchion with clamps	7.2 to 8.0kg
Rail @ 6.0m	21.6kg
Fixings Stanchion attac	chment to
Concrete	M12 galvanized mechanical concrete anchor
Structural stee	l M16 galvanized high tensile bolt set

*Other Fixing options are availble on request



Compliance

Moddex TR10 handrails are designed and manufactured in accordance with Australian Standard AS1657:2018 and relevant statutory WHS Codes of Practice/Guidelines. Galvanized to AS 4792 and AS/NZS

4680:2006 (where applicable).

Testing

Testing and performance based on requirement of Australian Standard AS 1170.1 Clause 3.6 Table 3.3. Stringent vibration endurance tests have been performed and independant testing has been carried out to confirm the suitability of the Moddex system in maritime conditions. The system has been tested by a NATA accredited laboratory to AS 1657:2018.

Warranty

5 years from date of purchase subject to correct installation, use and maintenance in accordance with manufacturer's specifications and recommendations, unless otherwise negotiated at the time of purchase. – Refer maintenance manual

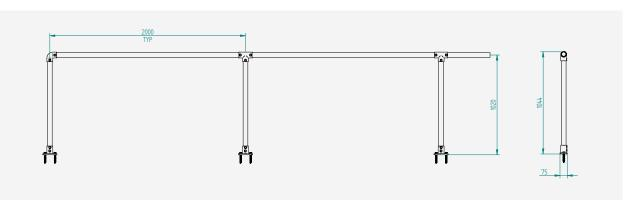
Inspection & Maintenance

Visual inspection for any damage or loose fixings must be done periodically and prior to use. No certified maintenance required. Basic wear and tear preventative maintenance is recommended, as per manufacturer's specifications and recommendations. – Refer maintenance manual

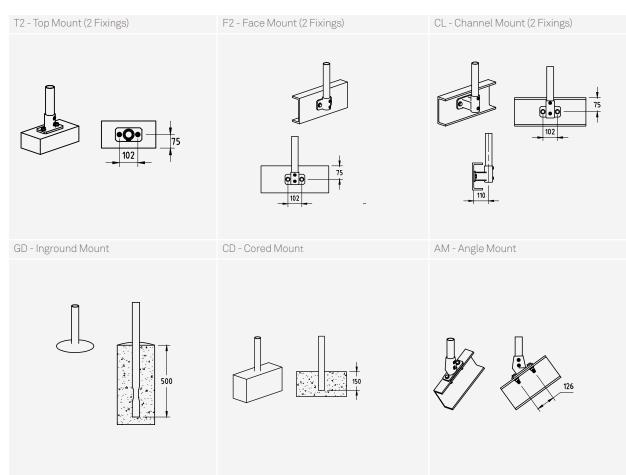
Design Life

Standard design life of barrier is 75 years in C2 corrosivity zones.

Technical Information



Mount Dimensions



Standard References

Australian Standard AS 1657:2018

5.4 GUARDRAILING 5.4.1 5.4.2 5.5 TOEBOARD

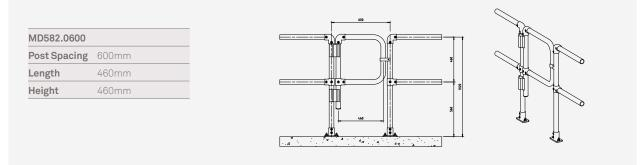
Important Note: Failure to supply and/or install proprietary product in accordance with above Standards and codes, specification and instructions, voids complete system certification and/or warranty.

Designed and manufactured by Moddex. ©Moddex Group. All Rights Reserved.

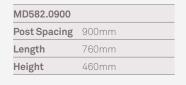
For information or technical support please contact us T 1800 663 339 (AU) T 0800 663 339 (NZ)

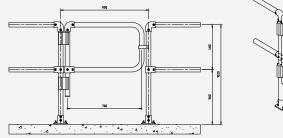
moddex.com

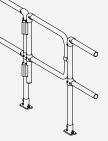
Technical Drawing MD582.0600 - Self Closing Gate



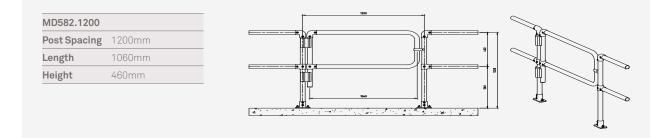
Technical Drawing MD582.0900 - Self Closing Gate



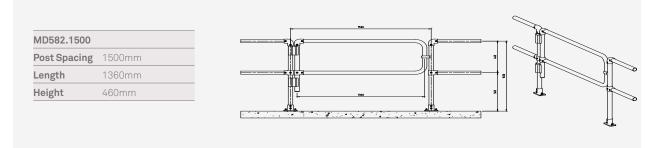




Technical Drawing MD582.1200 - Self Closing Gate



Technical Drawing MD582.1500 - Self Closing Gate



Technical Drawing - 900mm Custom Gate with Toeboard

MD582.0900	Custom
Post Spacing	900mm
Length	760mm
Height	1034mm

